## Questionnaire: Consideration for Recognition as Vision Zero Community

Thank you for your interest in becoming recognized as a Vision Zero community. If you haven't already, please read a summary of the application process to be recognized as a new Vision Zero community before completing the questionnaire.

Once you have completed the questionnaire, please send an email to <u>info@visionzeronetwork.org</u> with news of completion.

Sign in to Google to save your progress. Learn more

\* Required

Email \*

Your email

1. Please provide your first and last name. \*

Your answer

2. Please provide the name of your city. \*

Your answer

3. Please provide your title and name of city department where you work.
--------------------------------------------------------------------------

Your answer

4. Please provide your phone number. \*

Your answer

5. Has your community formally adopted a Vision Zero commitment?

) Yes

) No

6. What year did your community adopt Vision Zero?

Your answer

7. What type of document outlined the commitment? e.g. Mayoral Executive Order, City Council Resolution?

Ο	Resolution
0	Executive Order

Other:

8. Please provide a link to the formal adoption, and explain other methodology if not listed above.

\*

Your answer

9. What is your community's "reach zero" year set explicitly in your Vision Zero * commitment? Your answer
10. Which departments are participating, or have committed to participate, in a Vision Zero Task Force? Please check all that apply.
Transportation
Mayor's Office
Public Health
Police
Fire Department
Planning
School District
Advocacy Organization
Business Leaders
Community leaders
11. Please list other stakeholders that have been involved or will be involved.

Your answer

12. Are community representatives included as participants in the Task Force? Please explain how these were selected, or why they are not participating.

Your answer

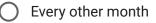
13. Is the Task Force meeting regularly? \*

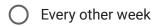
Ο	Yes
$\bigcirc$	Yes

) No

14. If the Task Force is meeting, how often does it meet?

$\bigcirc$	Monthly
$\mathbf{\bigcirc}$	wonting







) Other:

15. If the Task Force is not meeting regularly, please explain why not, and when it will begin meeting.

Your answer

16. Does your community have an adopted Vision Zero Action Plan? If so, please provide a web link.

Your answer

B

17. If not, in what time frame do you expect to complete one?

Your answer

18. Please explain briefly the process proposed to create an Action Plan.

Your answer

19. Has your community made an explicit commitment to addressing equity as part of Vision Zero, e.g. through Vision Zero Action Plan or through resolution?

) Yes

) No

20. If yes, please describe and provide appropriate weblinks. If no, please describe what steps will be taken to address equity.

Your answer

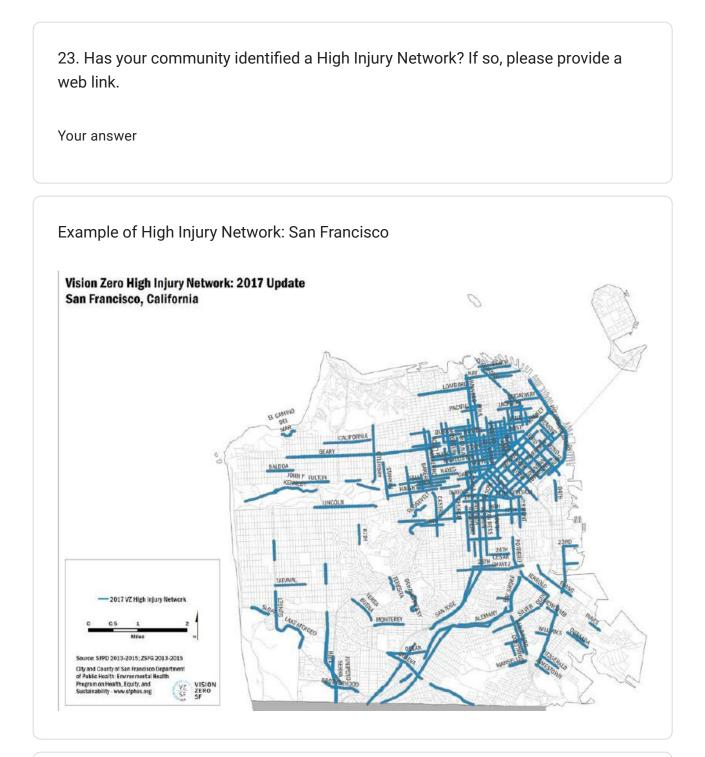
21. Does your community have a way to regularly report progress on Vision Zero to the public and key stakeholders?

) Yes

) No

22. If so, how are updates provided and how often are they provided? If you have created a Vision Zero website, please provide a link.

Your answer



24. If not, does your community expect to complete one? Please describe briefly the proposed process or the reasons why it is not being created.

Your answer

25. Has your community identified what percentage of street miles make up the majority of traffic deaths? If so, what percent of street miles make up what percent of traffic deaths? (Read p. 4 of Denver's Vision Zero Action Plan to see example.) - https://www.denvergov.org/content/dam/denvergov/Portals/705/documents/visio nzero/Denver-Vision-Zero-Action-Plan.pdf

Your answer

Example from Denver Vision Zero Action Plan



26. Similarly, what percentage of street miles make up what percentage of severe injuries?

Your answer

27. What is your community's population for the most recent year of data available? Please include year and population.

Your answer

28. Please download the table found at the following link to detail the number of traffic deaths and serious injuries in your community each year BY MODE, starting w/ the most recent year for which data is available and going back as far as you can 10 years prior. (If data not available, note N/A). Please submit this completed table with other materials to Vision Zero Network.

https://drive.google.com/file/d/1jRFDV8OTCn4xAuUdHBb9rlxaMlO15cNU/view? usp=sharing

## Your answer

d	mple Data File											
		-		-	-	-						
_	A	В	С	D	E	F	G	н	1	J	К	L
1	CITY NAME	2021	2020	2019	2018	2017	2016	2015	2014	2013	2012	2011
2												
3	Total traffic deaths											
4	Total serious injuries											
5												
6	Pedestrian traffic deaths											
7	Pedestrian serious injuries											
8												
9	Blcyclist traffic deaths											
0	Bicyclist serious injuries											
1												
2	Motorcyclist traffic deaths											
3	Motorcyclist serious											
4												
5												
6	Date of completion:											
7												

29. Has your community analyzed data to understand the leading causes (top 3-5) of traffic deaths & severe injuries?

) Yes

30. If so, please list leading causes (3-5), ranked in priority?

Your answer

31. What percent of traffic deaths in your community are related to inappropriate speeds? (If data not available, note N/A.)

Your answer

32. What plans does your community have to address this? e.g. Vision Zero Action Plan, data research, other. Please explain.

Your answer

33. Many cities across the U.S. have identified vulnerable populations or communities, defined generally as areas that have a combined concentration of low income levels, people of color, seniors, youth, people with disabilities, and low rates of vehicle ownership. Has your city or county identified vulnerable populations/ communities?

) Yes

) No

34. If so, please describe and provide link to definition and identification.

Your answer

Questionnaire: Consideration for Recognition as Vision Zero Community عن بالمعالية و Communities, what percentage of traffic fatalities occur in these communities, overall?

Your answer

36. Similarly, if your city has identified vulnerable communities, what percentage of serious traffic injuries occur in these communities, overall?

Your answer

37. Does your community have a Complete Streets policy commitment?

) Yes

) No

38. If yes, please provide a relevant link or describe the commitment.

Your answer

39. Would you like to add anything else?

Your answer

Submit

**Clear form** 

Never submit passwords through Google Forms.

This form was created inside of Vision Zero Network. Report Abuse

